



Features:

- Cast brass valve
- Controls On/Off and Volume functions for a single shower component in a shower system
- 1/2" and 3/4" NPT available
- Available in Cross or Lever Handle

Pictured: 818/013 Wall Valve - Lever Handle

Kit Options	Handle Type	Product Number	
1/2" Wall Valve	Cross	818/063	
1/2" Wall Valve	Lever	818/013	E
3/4" Wall Valve	Cross	818/064	
3/4" Wall Valve	Lever	818/014	E

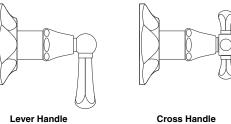
Rough & Trim Options	Handle Type	Product Number	
Trim Only	Cross	818/765	
Trim Only	Lever	818/713	E
Rough Only - 1/2" Wall Valve	Cross	865/001/191	
Rough Only - 3/4" Wall Valve	Cross	865/101/191	ĺ

Extension Kits	Product Number
Stem Extension Kit	H960764.191
Stem Extension Kit Cover	H960202

Available Finishes:	Finish Code
Polished Chrome	100
Brushed Nickel	144
Platinum Nickel	150

Handle Options:

ROUGH-IN DIAGRAM SHOWN ON REVERSE SIDE



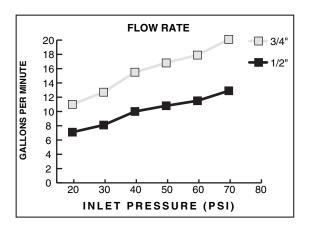
Cross Handle

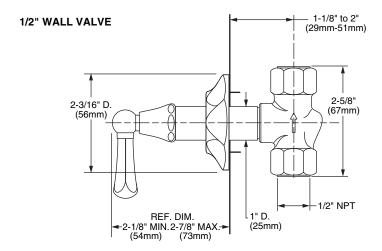
CODES & STANDARDS

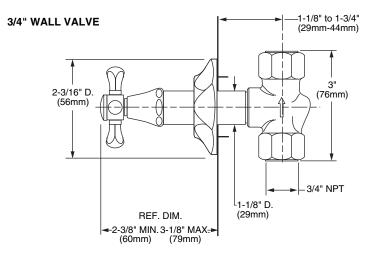
These products meet and exceed the following codes and standards:

ASME A112.18.1 CSA B125

Meets the American Disabilities Act Guidelines and ANSI A117.1 Requirements for the physically challenged.







IMPORTANT: These measurements are subject to change or cancellation. No responsibility is assumed for use of superseded or voided pages.